

Disclaimer

This presentation may contain forward-looking statements. You should not rely upon forward-looking statements as predictions of future events. All statements other than statements of historical facts contained in this presentation, including information concerning our possible or assumed future results of operations and expenses, business strategies and plans, competitive position, business and industry environment and potential growth opportunities, are forward-looking statements. Forward-looking statements involve known and unknown risks, uncertainties and other factors that may cause our actual results, performance or achievements to be materially different from any future results, performance or achievements expressed or implied by the forward-looking statements. Given these uncertainties, you should not place undue reliance on any forward-looking statements in this presentation. Except as required by law, we disclaim any obligation to update any forward-looking statements for any reason after the date of this presentation, or to update the reasons why actual results could differ materially from those anticipated in the forward-looking statements, even if new information becomes available in the future.

Further information on potential factors that could affect the financial results of Goosehead Insurance is included in our annual report on Form 10-K for the most recent fiscal year and in our quarterly report on Form 10-Q for the most recent fiscal quarter. These documents and others containing important disclosures are available on the SEC Filings section of the Investor Information section of our Web site.

This presentation is strictly confidential, is for informational purposes only and may not be relied upon in connection with the purchase or sale of any security. You may not disclose any of the information contained herein to any other parties without our prior express written permission.

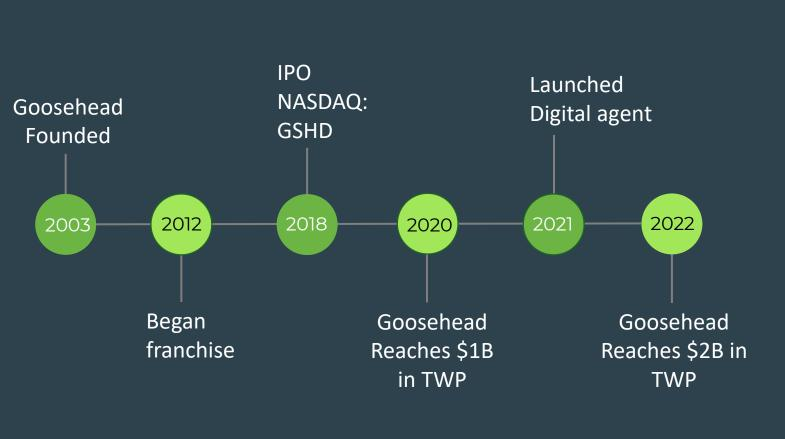
This presentation shall not constitute an offer to sell or the solicitation of an offer to buy these securities, nor shall there be any sale of these securities in any state or jurisdiction in which such offer, solicitation or sale would be unlawful prior to registration or qualification under the securities laws of any such state or jurisdiction.



Meet Goosehead



Our History



corporate offices

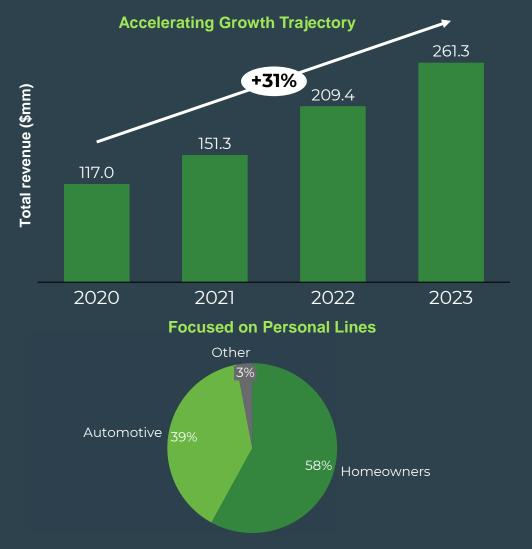
1,400+ employees

~2,300 selling agents across corporate & franchise



Investment Highlights

- We've built a differentiated business model positioned to grow in a massive & fragmented industry
- We have a robust and innovative technology platform
- We deliver better value for clients, agents, and carriers
- Proven track record of strategically solving industry challenges
- Recurring revenue with expanding margins and a very long runway for growth





About Us

~\$3.0B

in total written premiums

\$261M

YTD 2023 Revenue

25%

YTD 2023 revenue growth

92

Net Promoter Score

~1.50M

Policies in Force

86%

Industry leading customer retention

1,226
Operating franchises

2,257
Total Producing Agents



Our Purpose

Navigating insurance so you don't have to



The Goosehead Mission

Providing an unrivaled insurance experience through:

Power of Choice

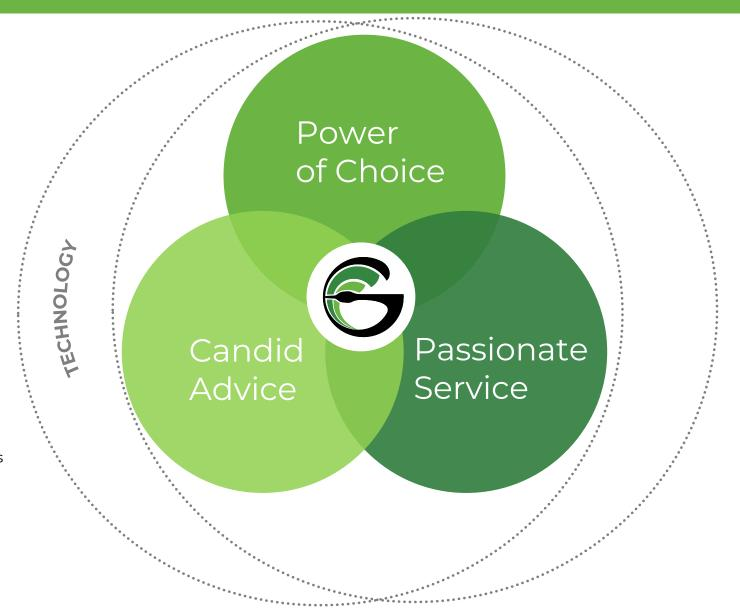
The choice model provides consumers with best experience, the right coverage, the lowest price and a greater opportunity for agents.

Candid Advice

Knowledgeable sales and service agents are critical to help consumers understand their policy and make smart insurance decisions.

Passionate Service

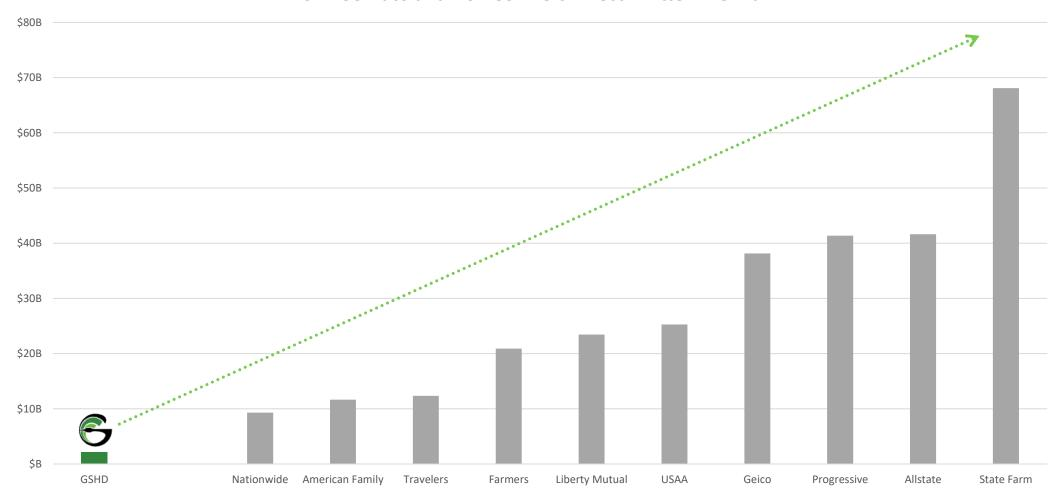
Agents provide a superior service and experience by leveraging technology to simplify the shopping process and engage with clients through the method they prefer.





Goal: Be the Largest Personal Lines Distributor in U.S.



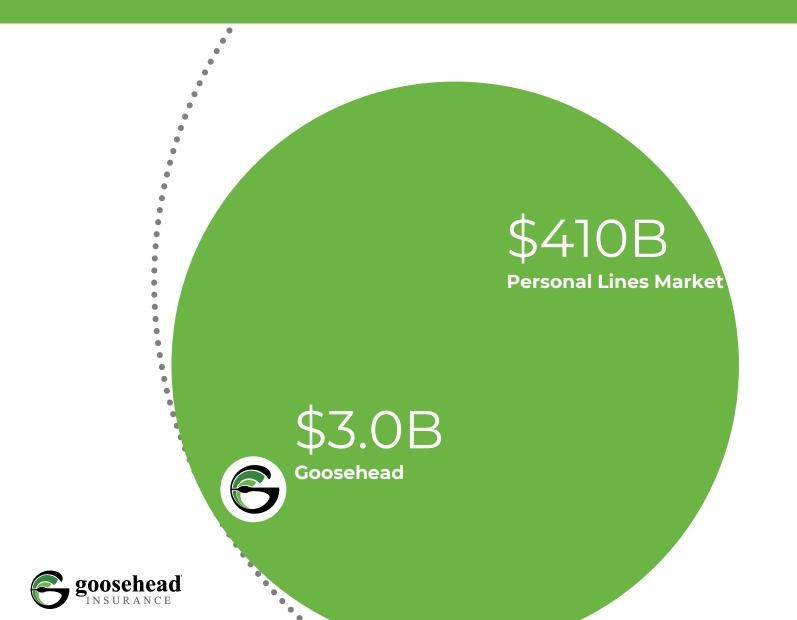





The Opportunity



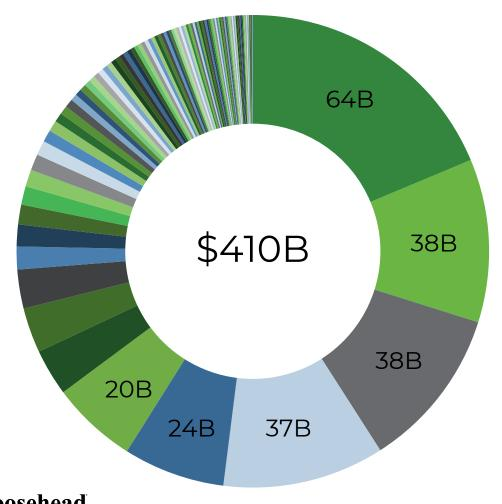
TAM: The Opportunity is Massive





The U.S. Market is Highly Fragmented

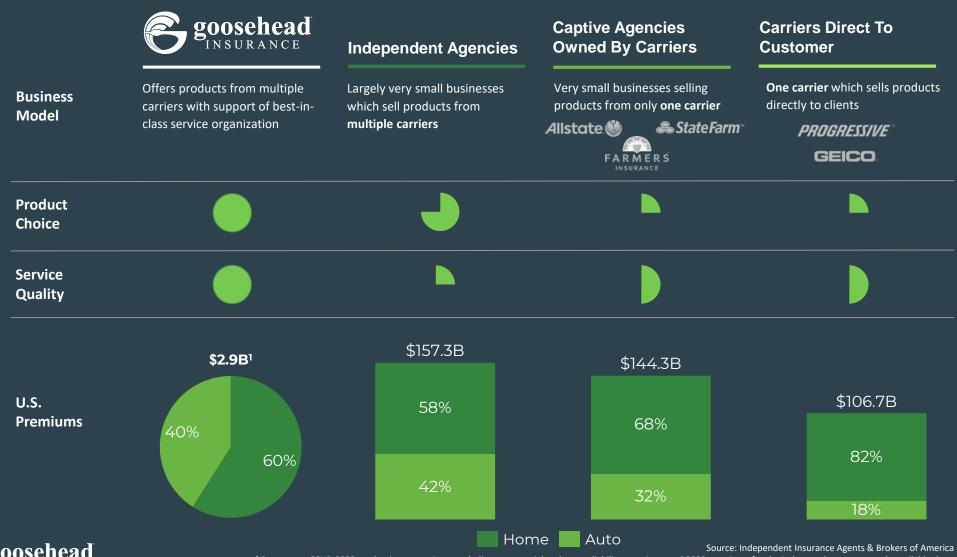
\$410 Billion Total Written Premium in 2022



- 450+ Carriers
- 160 carriers > \$100M in premium
- No US carrier has more than 20% market share



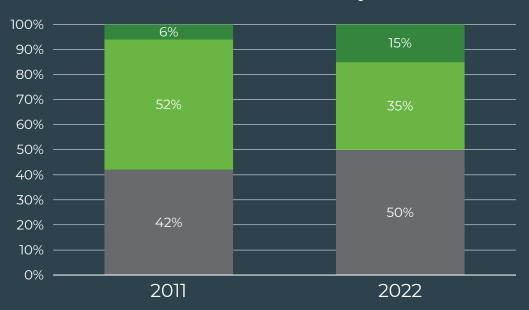
Personal Insurance Market





Independent Agent Distribution Continues to Expand

Homeowners Premium Mix by Distribution



Auto Premium Mix by Distribution



2008

Liberty Mutual acquires Safeco, expanding independent agent distribution.

2015

Progressive acquires ASI expanding into homeowners through independent agent distribution

2018

Nationwide announces transition to independent agent distribution (completed in 2020)

2020

Allstate announces acquisition of National General, expanding presence through independent agent distribution

2021

Farmers announces acquisition of MetLife home and auto

2022

Liberty Mutual acquires State Auto; all Liberty Mutual exclusive agents transitioned to independent agents



Attractive Market Dynamics

- Compulsory product that is required by law and/or lenders
- Client experience with legacy agencies are challenging lacking choice, advice and quality of service
- Fragmented, unfocused competition
- Large, well-funded competition impaired by single carrier platforms
- Carriers regulated by 50 separate state agencies



Why Goosehead



The Problem: Buying Insurance is Unpleasant



Asked questions they don't know how to answer

Presented with options they don't understand

Bombarded with sales pitches

Wasted time - can't compare 400+ companies

Resulting in over-paying or not having the proper coverage

With Goosehead: Power of Choice, Candid Advice, and Passionate Service



Choice model provides best experience, price and coverage



Knowledgeable sales and service agents help consumers make smart decisions



Agents provide superior experience to simplify shopping-"Agents for Life"



Without Goosehead: If You're an Agent, Selling Insurance is Challenging



Glen, former agency owner in Florida lacked access to data, technology and partners

- Limited by low close rates and smaller addressable market
- Struggle to build scale because they handle all servicing
- Antiquated technology
- Expensive and ineffective marketing tactics lead to high overhead



With Goosehead: Agents Can Scale With a Turnkey Franchise Solution



Glen, Agency Owner in Florida has tripled his business with Goosehead.



Have immediate access to a competitive carrier portfolio with over 150+ options



Agents can focus on sales, with full outsourcing of all policy servicing



Have access to industry leading technology



Have access to proven marketing targeting real estate professionals



Solution: Goosehead Agency Model

Back Office Scaled for Growth Maximizing New Sales per Producer Fully Managed Carrier Risk Management & Appointments Policy Fulfillment AGENCY **FOCUSES** Fully Licensed Service Industry Leading Technology Team 100% ON SALES Training, Marketing & Finance & Accounting Agent Support



Building Bigger Agencies More Profitably in Less Time





Glen Lubin, Agency Owner in Florida has tripled his business with Goosehead.

Tripled his business





Brenda Carmona-Canales, Agency Owner enjoying thriving business

Producing big volume with half the staff compared to her former agency





Erin Lewis, Agency Owner has built a multi-million-dollar agency in 2 yrs.

Rebuilt business in 2 years that took her 10 yrs with prior agency



Focused on Referral Partners for Organic Leads

By adding value to loan officers and realtors, we generate high quality leads at low cost.



150+ Insurance companies

With the market's best insurance companies at their fingertips, our agents can recommend the best coverage on the market — and find the best price for it.



Service

Our dedicated binder team returns binder change requests within an hour of receipt. That means insurance will never be the reason a closing is held up.



Technology

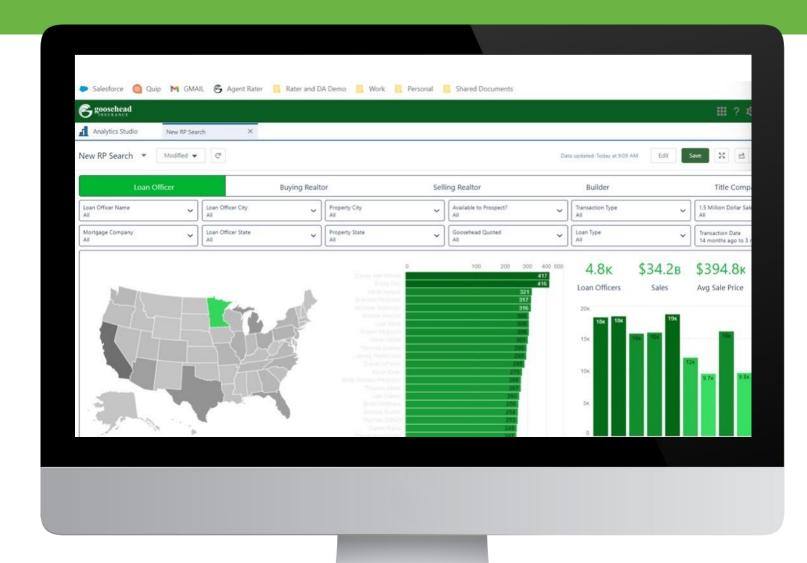
We invest heavily in technology that tracks loan officer and realtor activity across the nation, so our agents can give you insights into trends in your market, such as new or upcoming realtor producers.



Referral Partner Search Tool

Data base of loan officers

- Database of home transactions tied to loan officer, realtor, title, builder
- Market insights to highest producers in agents geography
- Drives more efficient and profitable go-to-market strategy
- Enables coordination between Goosehead agents
- Major advantage over competitorsvery difficult to replicate



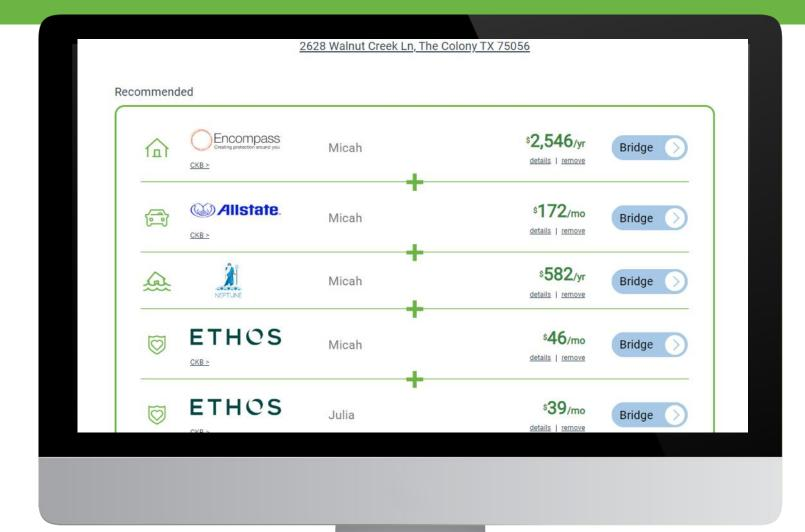


New Agent Comparison Tool



Matching clients to the best coverage

- Streamlines process with pre-filling of data
- Recommends bundles allowing agents to offer more in one call
- Quote time up to 80% faster

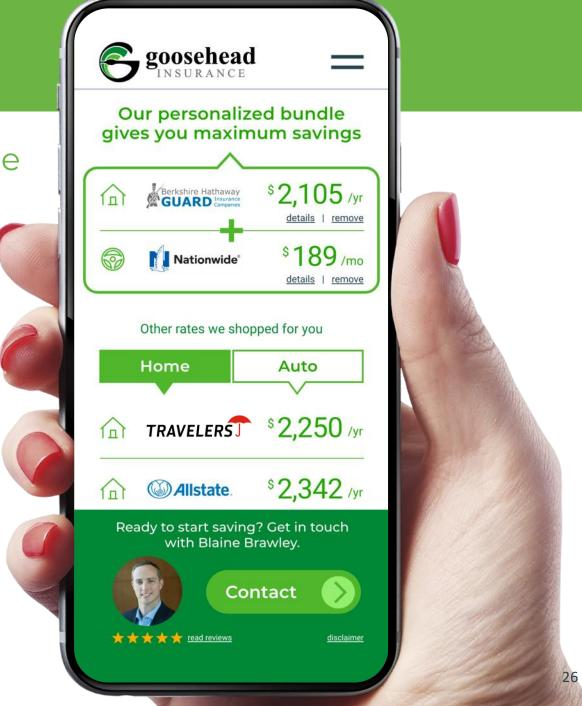




Proprietary Digital Agent

Matching clients to the best coverage

- Clients input as little as 3 data points, name, address, DOB
- Agent-driven machine learning data 40M+ data points & 18 yrs. of agents quoting decisions
- Deep integration with over 150 insurance companies
- Provides real time quotes & best pricing in under 2 minutes
- Clients routed directly to agents via personalized link

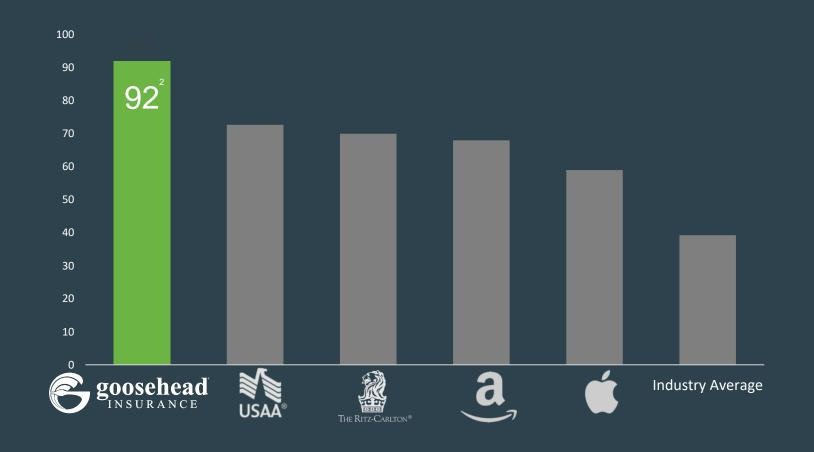




Best-In-Class Customer Service Drives High Retention

Net Promoter Score

Above several of the most respected brands in the U.S.¹ has resulted in stable and recurring revenue with a customer retention rate of 86% in Q4 2023





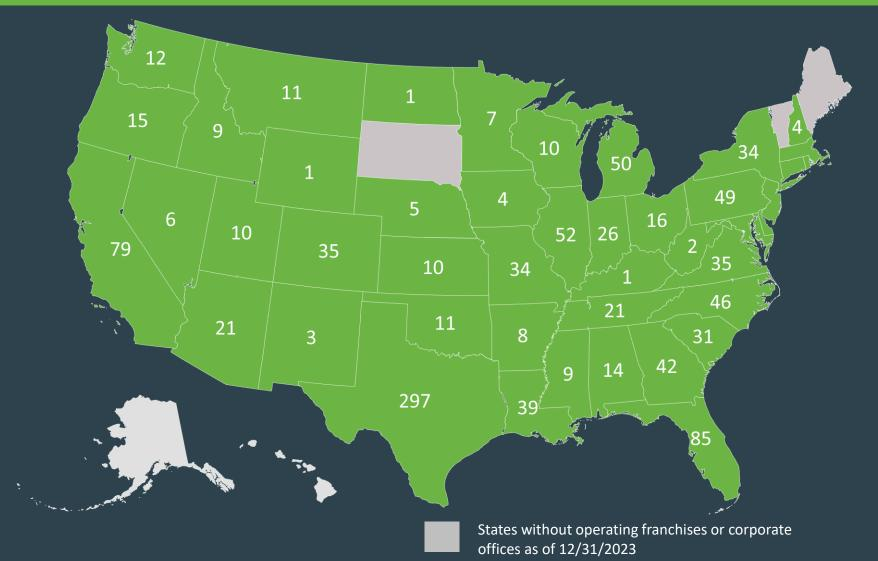
Meaningful Expansion

1,957

1,226

Franchise Producers

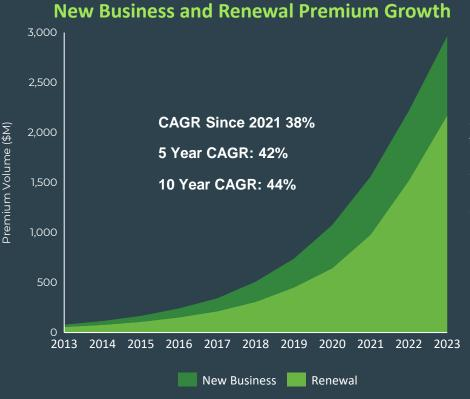
Operating Franchise Locations

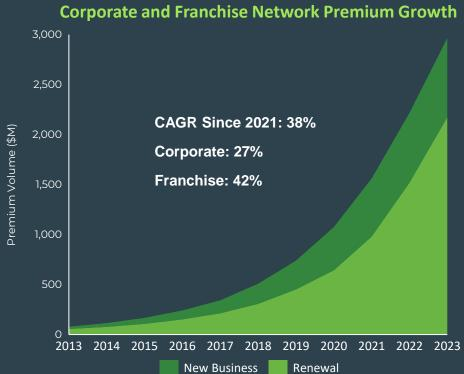




Rapid Responsible Organic Growth

\$3B\$
in total written premiums





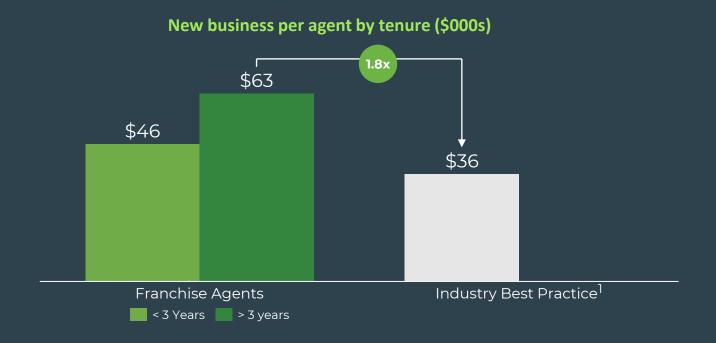


¹ 5 and 10 year CAGR calculations through 12/31/2023

Growth Drivers



Franchise Growth: Industry Leading Productivity



Goosehead training for franchisees

Level 1

Sales College

- Weekly training
- Territory & Regional support meetings
- Focused one-on-ones, Goosehead managers w/agency owners

Level 2

Next level training

- Five-day training to take production to next level
- Focus on referrals time management and efficiency

Level 3

L3 Training

- Focuses on developing plans & scaling for agency owners
- Creating a hiring business plan

Level 4

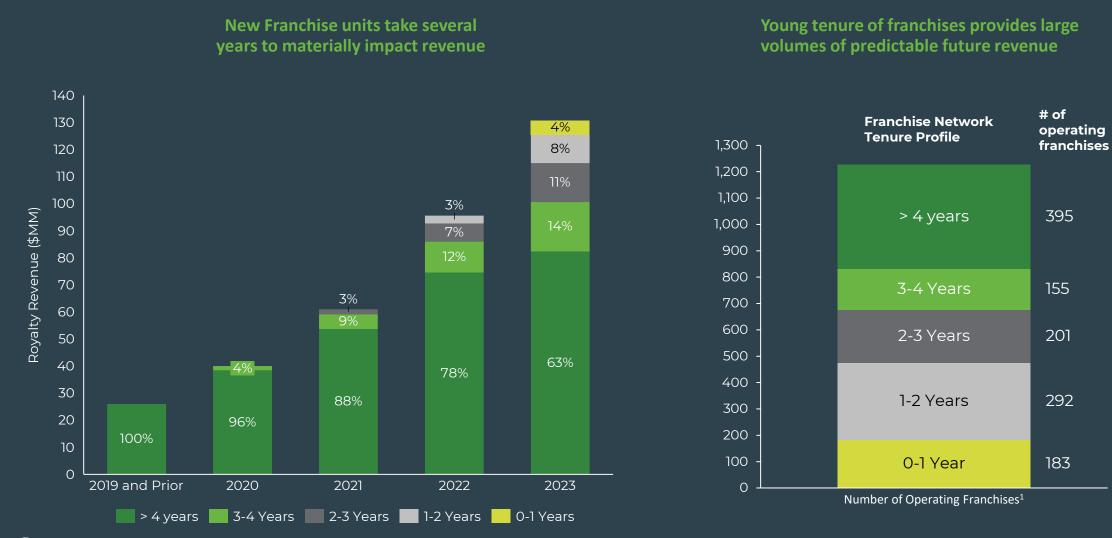
Hiring Program

 Goosehead will recruit, vet, interview and score candidates for agency owners



¹ Represents industry best practice per Reagan Consulting 2023 Best Practices Study (using 2022 data); most industry agents have tenures significantly longer than 2 to 3 years

Predictable Organic Growth Opportunity





Huge Runway to Grow Home Purchase Market Share

Goosehead has 16.6% market share in Texas

Goosehead insured 54,457 in 2023

327,110 home transactions in 2023

Goosehead Home Transactions in TX

Total Texas Home Transactions



Goosehead has 4.4% national market share

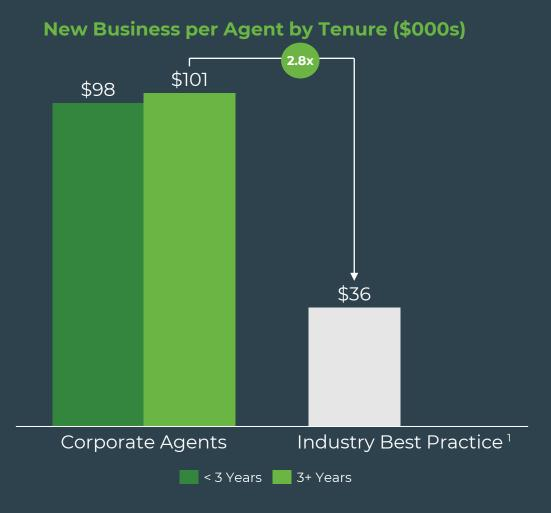
Goosehead insured 180,053 in 2023

4.09 million national transactions in 2023

Goosehead National Transactions

National Transactions

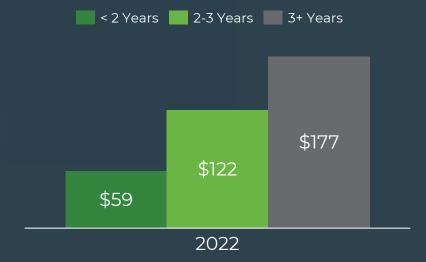
Corporate Network Drives Franchise Growth



Corporate recruiting fueling franchise growth

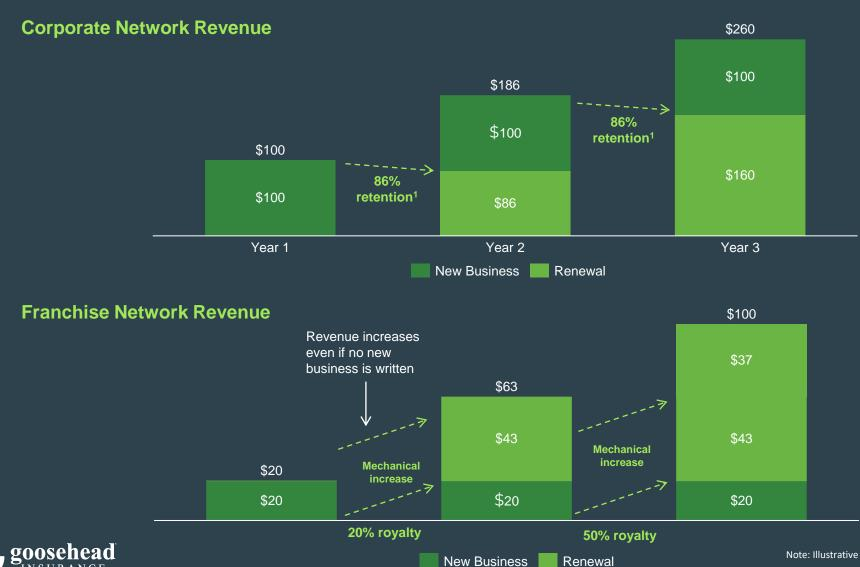
- 1. Proven on campus recruiting strategy to attract top sales talent
- 2. Corporate network demonstrates best practices for franchises
- 3. Corporate network is a launch pad for franchises

Average Corporate Agent Compensation by Tenure (\$000s)





Embedded Growth Through Client Retention

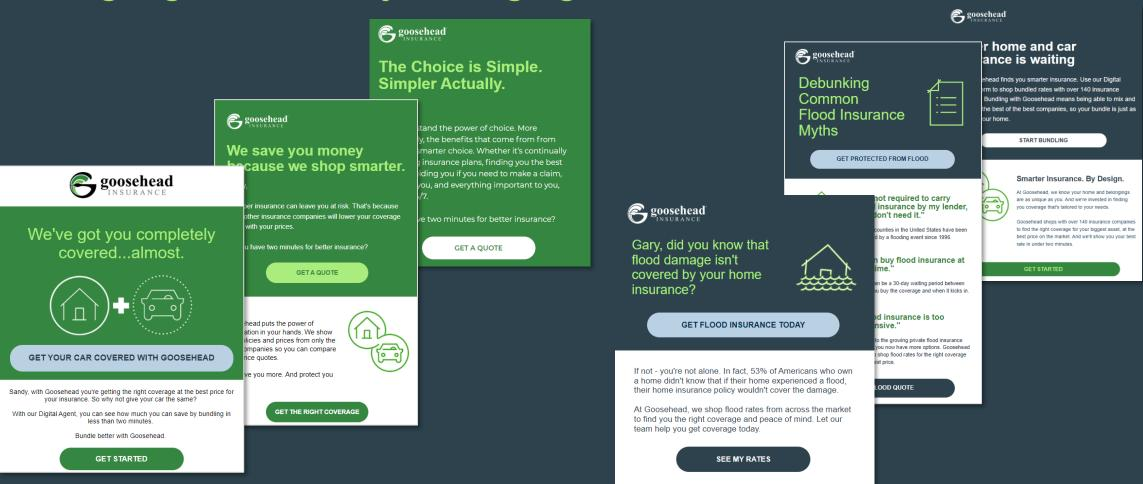


Multi-Network Marketing Growing Traffic



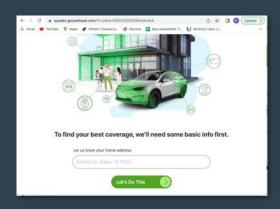
Cross-Sell Email Program Generating Millions in Revenue

Driving organic traffic by leveraging our own book of business






Growing Low-No Cost Client Referral Program












Only 1 referral from each client per year would double new business!



Evolution of Digital Agent

Empowering our clients to shop for the right coverage at the best price

- Building out quote to issue
- Developing a self serve model
- Leveraging the new site to drive traffic
- Hosting new content for SEO



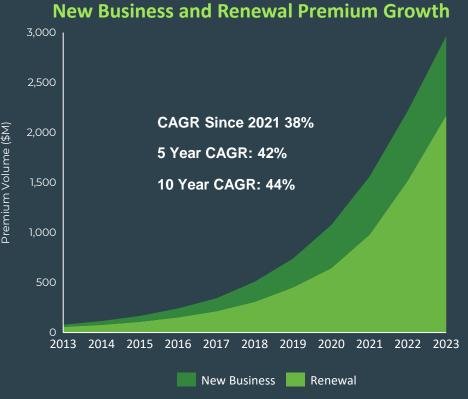


Financial performance

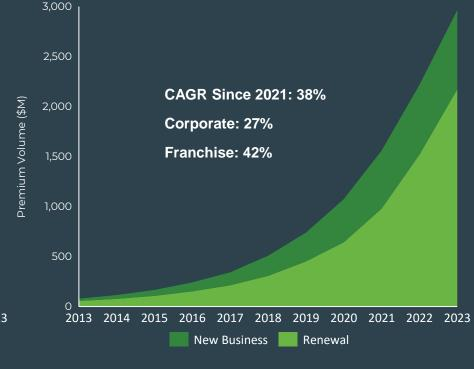


Rapid Responsible Organic Growth





Corporate and Franchise Network Premium Growth

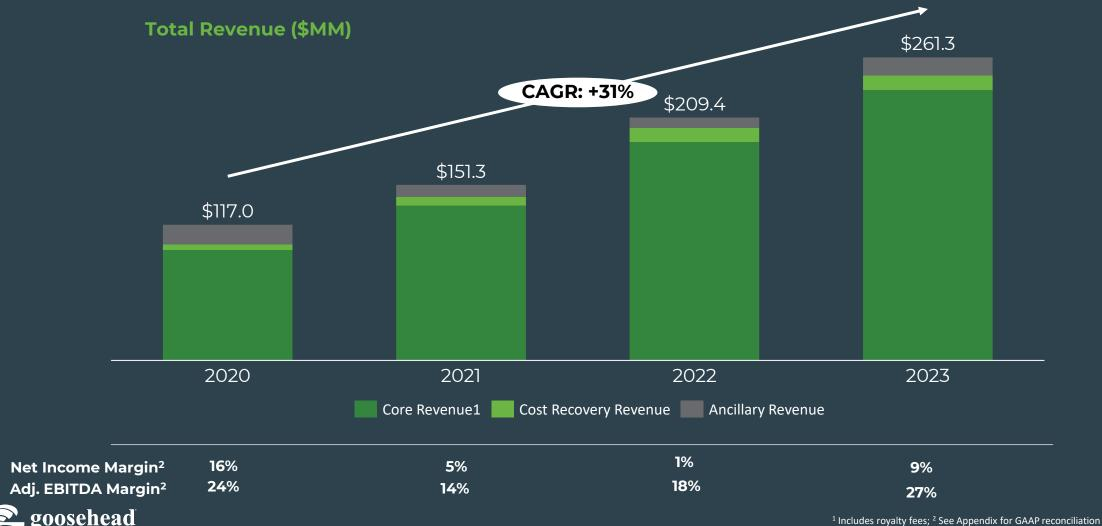




41 ¹ 5 and 10 year CAGR calculations through 12/31/2023

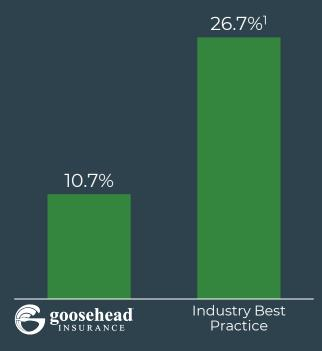
Strong Revenue Growth and Stable Margins

INSURANCE



Technology Drives Margins & Customer Satisfaction





Key service center metrics

- Net Promoter Score: 92²
- Omnichannel Approach: Client Portal, Chat, Text
- New business generation: Cross-sell/Upsell
- We carefully monitor: call abandonment rate, call back rate and speed of answer
- Service agent compensation: \$49k average



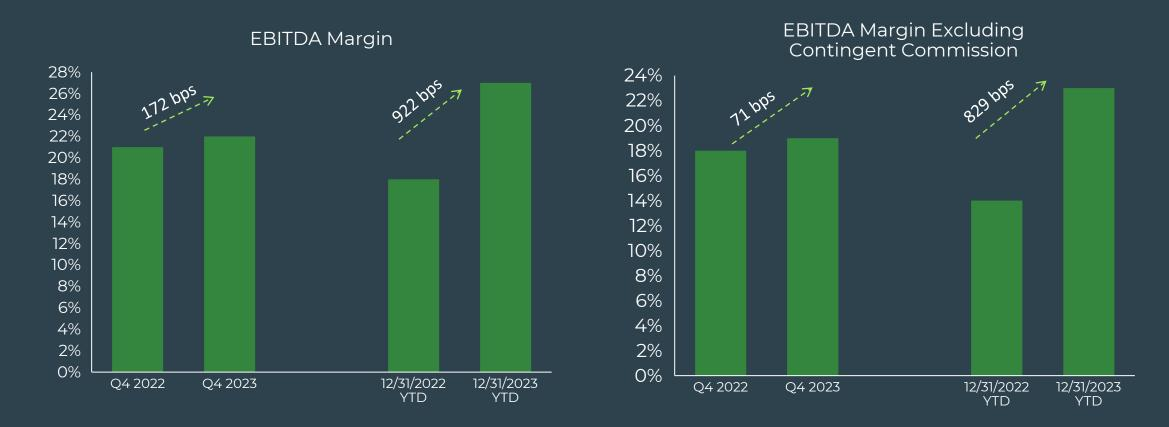
New and Renewal Business Costs

	New Business	Renewal Business	
Commissions to agents / franchisees (net revenue)	•	•	>50% lower for renewal business
Client service salaries and bonuses	•	•	Critical to both new and renewal business; burden heaviest for new clients
Quality control salaries and bonuses	•	0	Not relevant for renewal business
Training salaries	•	0	Not relevant for renewal business
Client development costs	•	0	Not relevant for renewal business
Franchise support	•	0	Not relevant for renewal business

Opportunities to expand margins through operating leverage created by revenue growth growth



Runway for expanding margin



- Intermediate Term (3-5 yrs) Margin Goal 30%
- Long Term (10+ yrs) Margin Potential of 40s+



Investments in People Will Result in Long-Term Growth



Making significant investments today to ensure growth and profitability is sustainable for years to come



Agent Count





Productivity Metrics



Notes:

- Significant improvement in Corporate productivity
- Franchise productivity improving rapidly in 4Q23
- Shrinking gap between corporate and franchise productivity expected to continue

Appendix



Revenue Stream

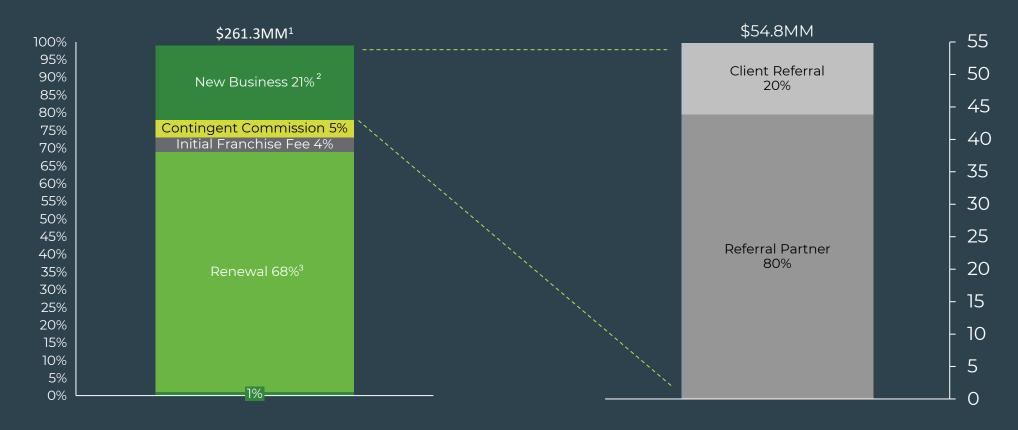
Revenue Streams (% of 2023A)		Networks	Overview	Predictable Financial Model Growth Drivers
Core (89%)	New Business (21%)	Franchise & Corporate	 Commissions from carriers and agency fees charged to clients for policies in the first term Commissions calculated as a % of written premiums (14% in 2023A) In Franchise network, Goosehead receives a 20% royalty on new business commissions and agency fees earned by franchise units 	 Corporate Agents: Hiring new Goosehead-employed agents Franchise Units: Signings of new franchise units Agent/Franchise Production: Predictable ramp-up profile as new agents/franchises mature on platform and, for franchise units, and franchisees become established and add producers Digital Agent: Growth in production rates from digital agent tool Commission Rates: No growth assumed in forecast
(89%)	Renewals (68%)	Franchise & Corporate	 Commissions from carriers for policies after first term Commissions calculated as a % of written premiums (13% in 2023A) In Franchise network, Goosehead receives 50% royalty on renewal commissions 	 Client Retention: 86% client retention rate Commission Rates: No growth assumed in forecast Renewal Royalty Rate (Franchise Only): 50% royalty on franchise renewal commissions (vs. 20% for new business), combined with 89% client retention rate, drives a mechanical uplift in franchise revenue year-on-year
Ancillary (6%)	Contingent Commissions (5%)	Franchise & Corporate	Payments from carriers contingent upon several factors, including growth and profitability of business placed with carriers	Contingent Commissions Rates: 3-year historical average contingent commission rate of 0.48% of total written premium
Cost Recovery (5%)	Franchise Fees (4%)	Franchise	Fees paid by franchisees to compensate Goosehead for training and onboarding	 Franchise Units: Signings of new franchise units Initial Fee/Franchise: \$40K in Texas, \$25K elsewhere
	Interest Income (1%)	Franchise	Interest associated with franchise fee payment plans	Imputed interest income from franchisees who select payment plan option



Revenue Breakdown (ASC 606)

Only 15% of total revenue is exposed to housing market conditions

TTM 12/31/2023 Revenue





² Includes TTM New Business Commissions, Agency Fees, and New Business Royalty Fees

³ Includes TTM Renewal Commissions and Renewal Royalty Fees



Non-GAAP Adjusted EBITDA Reconciliation

	<u>2023</u>	<u>2022</u>	<u>2021</u>
Net income (loss)	\$23,696	\$2,630	\$8,296
Interest expense	\$6,568	\$4,999	\$2,854
Depreciation and amortization	\$9,244	\$6,884	\$4,873
Tax expense (benefit)	\$2,692	\$2,499	-\$2,292
Equity-based compensation	\$23,989	\$19,642	\$7,292
Impairment expense	\$3,628	_	_
Other income (expense, including state franchise tax)		_	-\$185
Adjusted EBITDA	\$69,817	\$36,654	\$20,838
Net Income Margin ⁽¹⁾	9%	1%	5%
Adjusted EBITDA Margin	27%	18%	14%



Total Revenue

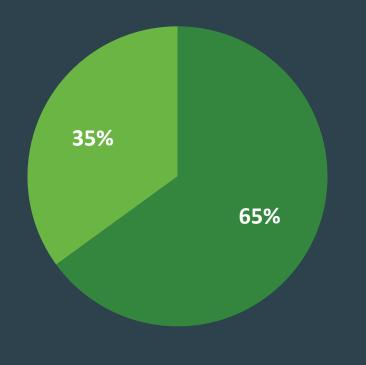
	2023	2022	2021
Total Revenues	\$261,276	\$209,390	\$151,312
Core Revenue:			
Renewal Commissions	\$70,730	\$57 <i>,</i> 543	\$39,111
Renewal Royalty Fees ⁽²⁾	\$107,524	\$77,346	\$46,079
New Business Commissions ⁽¹⁾	\$23,411	\$24,126	\$22,108
New Business Royalty Fees ⁽²⁾	\$23,168	\$18,244	\$14,616
Agency Fees ⁽¹⁾	\$18,174	\$10,912	\$11,506
Total Core Revenue	\$233,007	\$188,171	\$133,420
Cost Recovery Revenue:			
Initial Franchise Fees ⁽²⁾	\$11,238	\$10,853	\$6,516
Interest Income	\$1,443	\$1,403	\$1,153
Total Cost Recovery Revenue	\$12,681	\$12,256	\$7,669
Ancillary Revenue:			
Contingent Commissions ⁽¹⁾	\$13,746	\$7,684	\$9,926
Other Income ⁽²⁾	\$1,843	\$1,279	\$297
Total Ancillary Revenue	\$15,588	\$8,963	\$10,223
Total Revenues	\$261,276	\$209,390	\$151,312



Management Strongly Aligned with Shareholders

Deeply committed to long-term success

% Ownership as of December 31, 2023







Thank you



